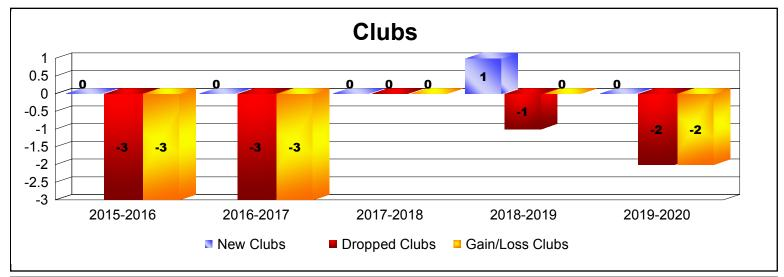
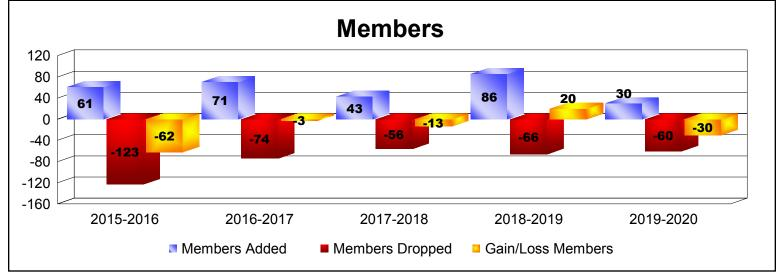
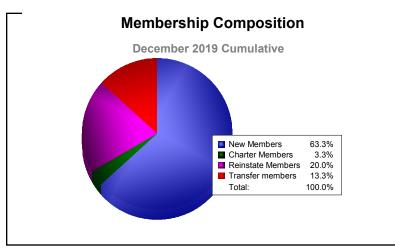
District J 2

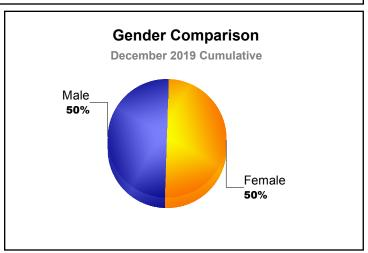
As of December 2019 Cumulative

Year	New Clubs	Dropped Clubs	Gain/ Loss Clubs	New Members	Charter Members	Reinstate Members	Transfer Members	Total Member Added	Total Members Dropped	Gain/ Loss Members
2015-2016	0	-3	-3	50	0	9	2	61	-123	-62
2016-2017	0	-3	-3	66	1	1	3	71	-74	-3
2017-2018	0	0	0	38	1	3	1	43	-56	-13
2018-2019	1	-1	0	62	22	2	0	86	-66	20
2019-2020	0	-2	-2	19	1	6	4	30	-60	-30
Average	0	-2	-2	47	5	4	2	58	-76	-18









MBR0065 Page 1 of 1 1/6/2020 4:35:52AM